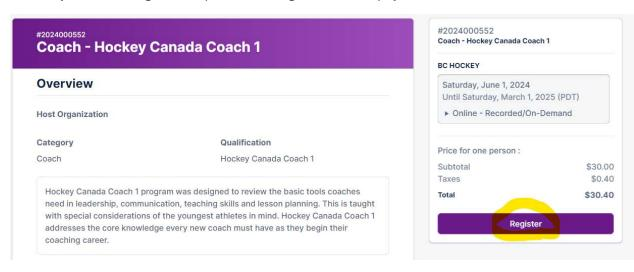


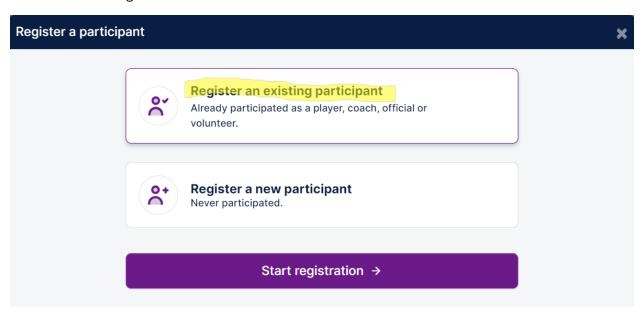


To register for and complete a Hockey Canada Learning Lab coaching clinic, please follow this 12-step guide:

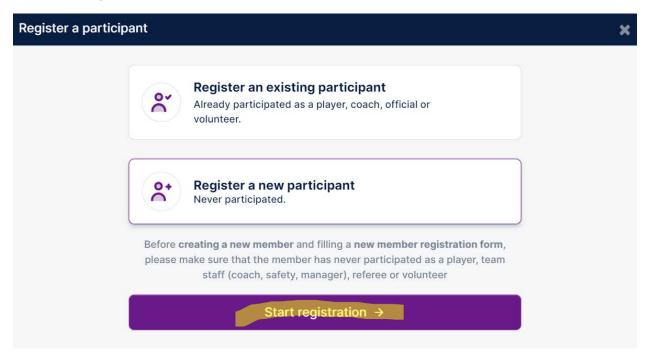
- Step 1: Head to https://register.hockeycanada.ca/clinics, find the clinic you want to register for, and click on it
- **Step 2:** Click "Register" to proceed to registration and payment:



Step 3: If you already have a Spordle Account, select "Register an existing participant" and then click "Start registration"



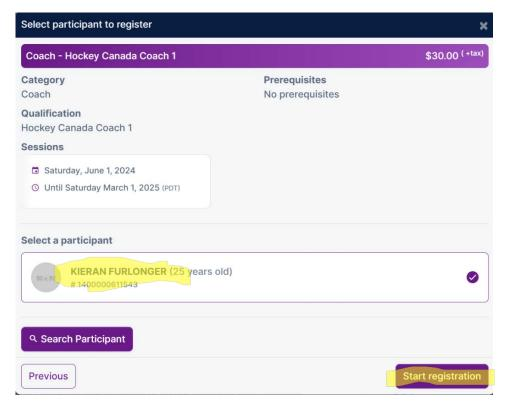
*If you have not previously registered for Spordle, select "Register a new participant" and then click "Start registration"



Return to Step 3 when you have registered.



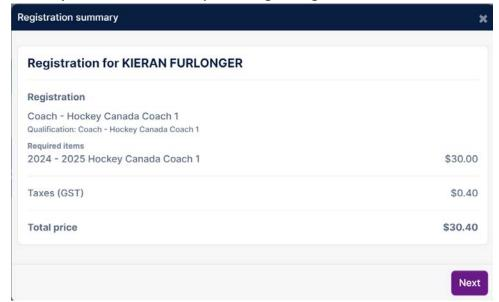
Step 4: Find the participant who will register for the clinic



If the participant you are searching for is not immediately found, you can search the database using a participant's HCR number or first and last name and date of birth.

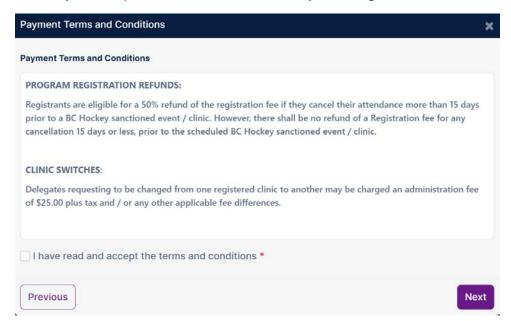
Once found, select the participant and click "Start registration".

Step 5: Confirm the clinic you are registering for and its fee, then click "Next"






Step 6: Accept the terms and conditions by checking the box, then click "Next"



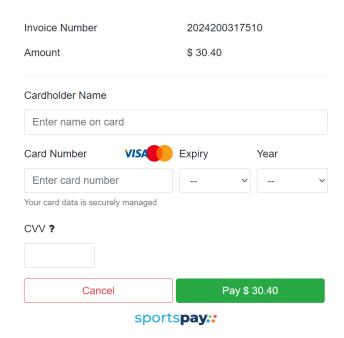
> Step 7: Select "Credit Card", then click "Next"



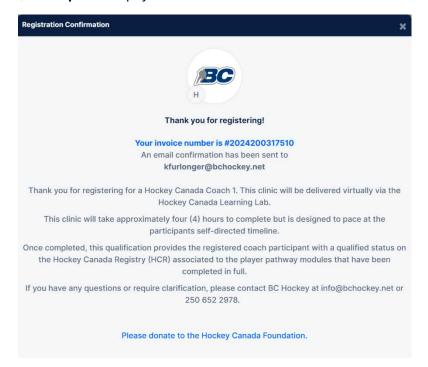


Step 8: Complete your payment by submitting your credit card information and clicking "Pay"

BC Amateur Hockey Association



Step 9: Your payment will be confirmed on the next screen.





Step 10: Check the email address associated with your Spordle account for an email containing clinic access information that looks like the below:

Clinic information



Date: 2024-07-18 Invoice #: 2024200317510

Thank you for registering for a Hockey Canada Coach 1. This clinic will be delivered virtually via the Hockey Canada Learning Lab.

This clinic will take approximately four (4) hours to complete but is designed to pace at the participants self-directed timeline.

Once completed, this qualification provides the registered coach participant with a qualified status on the Hockey Canada Registry (HCR) associated to the player pathway modules that have been completed in full.

If you have any questions or require clarification, please contact BC Hockey at info@bchockey.net or 250 652 2978.

Clinic Member

Name: #2024000552 - Coach - Hockey Canada Coach 1

Type: Qualification

Organization: BC HOCKEY

Qualification

Name: Hockey Canada Coach 1

Category: Coach

Clinic session(s)

Session #1: Coach - Hockey Canada Coach 1

Language: English Format: Online - VODs

URL: Provider: Hockey Canada

Learning Lab

Number #: 1400000611543 Name: KIERAN FURLONGER



Schedule

Date: 2024-06-01 00:00 (PDT)

Note

This course is being delivered via the Hockey Canada Learning Lab and registrants will complete any relevant modules for the categories of play they plan to participate within as Bench staff.

 Complete a quiz after the main, non-Player Pathway content, and an additional one after each Player Pathway module. This will trigger the qualification on the participant's profile within the Hockey Canada Registry.

Add to calendar

- The Player Pathway qualification(s) will be added shortly after completion.
- Coaches will be able to re-access their course to complete any other Player Pathway modules as required.

Instructions on how to connect to your clinic :

- 1. To access your course content, you must be logged into your My Account.
- 2. Click here to access your My account.
- 3. Once logged in, locate the appropriate course on your Dashboard, under "Events".
- 4. Click "Details" and a pop-up will open.
- 5. Select the course link on the bottom right of the pop-up to access your course content.

Powered by Spordle © 2024 Spordle Inc. All rights reserved. *Spordle*

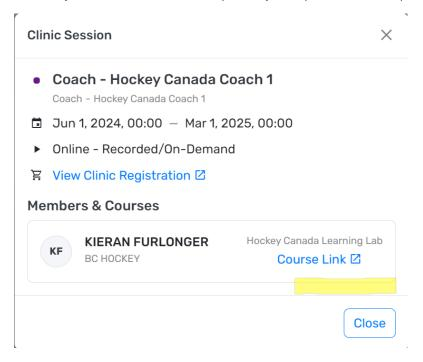
Use the information provided at the bottom of the confirmation email (highlighted above) to access the clinic through Spordle:

- 1. To access your course content, you must be logged into your My Account.
- 2. Click here to access your My account.
- 3. Once logged in, locate the appropriate course on your Dashboard, under "Events".
- 4. Click "Details" and a pop-up will open.

Select the course link on the bottom right of the pop-up to access your course content.



Step 11: On the next screen (inside your Spordle account), click "Course Link"



> Step 12: Proceed through the clinic, completing all modules 100%

